

SIGN SYSTEMS Edition 10



Service you can rely on. Expertise you can trust.



Why Choose Cherwell?

- We supply Sign Systems to Trade Sign-Makers & Print / Branding Companies
- A complete supplier providing an extensive range of sign products and systems.
- Sign Systems consultancy Leaders in sign industry experience
- Personal & friendly service and 2 hours quote turnaround
- In-house manufacturing for rapid turn around
- Trusted trade-only supplier
- 95% Own van deliveries















Content

| 4 | CNC ROUTING |
|-----------|----------------------------|
| 5 | HANGING SIGN 80 |
| 6 | PROJECTING SIGN 90 |
| 7 | PROJECTING SIGN 95 |
| 8 | DIRECTIONAL SIGN 70 |
| 9 | POST & PLATE 40 |
| 10 | SIGNTRAY 50 |
| 12 | WALLSIGN 60 |
| 13 | SIGNPOST 200 |
| 14 | SIGNPOST 190 |
| 16 | LIGHTBOX 100 |
| 17 | SIGNFRAME 30 |
| 18 | COLOUR CHARTS |


Deliveries are made with our own fleet of vehicles where possible Delivery charges apply. All prices quoted are Plus VAT.



CNC ROUTING









With our installation of large of large flat-bed CNC routers, we have limitless capabilities in serving the exhibition, shop display, POS industries, Free Issue Material is welcome.

Flat-Cut Letters, Logos & shapes, Exhibition display panelsACM Composite grooving & folding and Wood shaping

'Capabilities: 2 - 25mm Foam PVC, 2-25mm Acrylic, ACM Composites, Rigid PVCs, Polycarbonates, MDF, Wood and Capable of Routing Panels up to 4m x 2m.'







HANGING SIGN 80











HANGING SIGN 80 Sign System

Gives ACM Sign panels a new dimension. Modern looking and clean lines which Eliminate surface fixings and the unsightly cut edges of aluminium composite.

- The Navigator Hanging Sign 80 provides a modern look to the traditional sign with a smart 40mm Frame Profile
- Available in Satin Silver, Satin Black or Gloss White Panel Cap
- Panels in all Standard ACM Colours
- Available with 750 or 1000mm Wrought Iron Bracket or 750mm Straight Arm Bracket.

STANDARD SIZES

500 x 500mm

600 x 600mm

750 x 750mm











PROJECTING SIGN 90









PROJECTING SIGN 90 Sign System

A neat projecting sign with a slim profile and an unobstrusive ldeal for small to medium size projecting signs with a slim with design. Ideal for external or small internal projecting door signs.

- Complete with integrated easy to mount Wall bracket. Sleek 40mm Frame Profile
- Maximum size 600 x 600mm
- Available in Satin Silver, Satin Black or Gloss White Frame
- Panels in all Standard ACM Colours

STANDARD SIZES

300 x 300mm 400 x 400mm 500 x 500mm 600 x 600mm 400 x 150mm 500 x 200mm









PROJECTING SIGN 95











PROJECTING SIGN 95 Sign System

A robust Modern Projecting sign comprising of Back-Back ACM Tray mounted to a Powder Coated sturdy wall bracket A classic look but with the strength to withstand large sizes with a robust bracket.

- Panels in all Standard ACM Colours
- Up to 1000 x 1000mm Panel Size
- Wall Bracket Plate size: 450 x 150mm

STANDARD SIZES

550 x 550mm

650 x 650mm

750 x 750mm

550 x 750mm

800 x 800mm

900 x 900mm

1000 x 1000mm

800 x 1000mm












DIRECTIONAL POST 70









DIRECTIONAL POST 70 Sign System

The easiest, neatest way of creating multi-directional Signage. Designed to be secure, yet easily changeable as a wayfinding solution.

- Panels can be in either Arrow, Round or Square.
- The Directional Post System, takes 3mm ACM Panels.
- Durable enough for the most demanding outdoor situations.
- Satin Silver Posts (80mm Dia) Silver RAL 9006.
- Panels in ACM Colours.










POST & PLATE 40











POST & PLATE 40 Sign System

Traditional road sign system which Combines Aluminium Composite panels and Sign Channel.

- Bollhoff Rivet system which is Road Certified Flush Rivet Fixed channels using Mill or White Rivets.
- BÖLLHOFF
- Panels Routed to Circles, Triangles, Shapes or radius corners
- Panels in all Alupanel Colours
- Optional Grey Dibond Traffic ACM which is Certified to BS Standards for Road Traffic sign usage












ACM SIGNTRAY 50









SIGNTRAY 50 Sign System

Our Signtrays are robust with neat design lines and hidden corners. ACM Trays provide a lightweight fascia, but with the ability to have large sizes in a single section.

- Available in all Standard & Prestige composite colours
- Complete with Angle fixing brackets, if required
- Standard depth returns: 25, 30, 50, 100, 125 and 200mm.
- Sign Trays can be supplied
 Flat if Required

Please Refer to Page 18 for Colour Guides

- Up to 3900 x 1900mm in 1 section






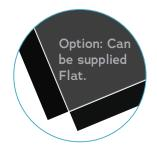




ACM SIGNTRAY **50**








ed with Opal Acrylic ack-Tray.

- Easy to install and lightweight
- Less prone to wind damage
- Extremely durable
- Sleek and modern
- Made to your specification
- Larger sheet sizes, mean larger Trays, in larger sections can be acheived
- Neater, crisper folded folded edges



SIGNTRAY 50 Sign Tray Options:











WALLSIGN 60











WALLSIGN 60 Sign System

This systems provides a high level of finish for both interior and exterior wall signs and can be cut to suit almost any size panels, from small directional signs to large murals.

- Eliminate surface fixings and the unsightly cut edges of aluminium composite material panels
- Neat 35mm Deep extrusion profile, giving a slightly recessed look to the ACM Panel. Ideal for internal Wayfinding
- Available in 3 standard finishes powdercoated white, satin black, or anodised satin silver
- Hidden fixings.









SIGNPOST 200











SIGNPOST 200 Totem Tray Sign System

Combines sharp, clean design lines with practical simplicity, providing a sharp modern looking easy to install monolith or totem Sign System.

- ACM Trays clad around 75mm Square Posts
- Panels in all Standard ACM Colours
- Maximum size 2400 x 1000mm Portrait
- Comes complete with Square Posts and Fixings










SIGNPOST 190









SIGNPOST 190 Sign System

A clean looking D Shaped Post Signpost system with hidden fixings designs to give a smart modern feel. The system is modular, easy to alter and quick to assemble.

- A system that can be made into a wide range of different styles
- System designed to be used with 3mm ACM Panels
- ACM Panels available in standard colours (See Colour Guide Pg.21)
- Posts in P/C Gloss White, Satin Black and Satin Silver







SIGNPOST 190











- Durable, Aluminium contruction
- Can be configured as Multi-Slat or Monolith Totem style signs
- Custom sizing to suit endless requirements
- No visible fixings

'The System is Modular, easy to alter and quick to assemble ...'











LIGHTBOX 100









LIGHTBOX 100 Sign System

Unique Slimline Lightbox Extrusion with an Attractive Face Profile. Ideal for illuminated signage to bring any shopfront to life.

- Option of Fret-Cut Letters or Inlaid letters to face
- Single Sided or Double Sided with or with Wall Bracket
- Silver Anodised Extrusion, 100mm deep, 30mm Bead Profile
- Suitable for 5mm Opal Acrylic panels or Flex-face tension system (Flex-face not supplied)










SIGN FRAME 30











SIGN FRAME 30 Sign System

A simple and effective panel trim for rigid panels such as Foam Pvc or ACM. Comes complete with Mitred corners and corner clips.

30mm Depth Extrusion. Unique Curved Face

- Available with or without panels
- Panels in ACM, Foam Pvc or Acrylic
- 5 Standard Satin finishes
- Made to order







PROFILE

FRAME CORNER CLIPS

5 STANDARD SIGN FRAME FINISHES

Silver, White, Black, Blue, Green









Green - RAL 6005













COLOUR CHARTS

EXTRUSION COLOURS (Signframe 30)













EXTRUSION COLOURS (Projecting 90, Hanging 80, Signpost 190, Wallsign 60)









ACM PANEL COLOURS

RAL 1015 IVORY RAL 1023 TRAFFIC YELLOW RAL 6024 TRAFFIC GREEN

RAL 3020 TRAFFIC RED RAL 3004 BURGUNDY RAL 2004 ORANGE RAL 7042 TRAFFIC GREY

RAL 9005 JET BLACK RAL 5002 ULTRAMARINE BLUE

RAL 5022 DARK BLUE

RAL 9005 DARK GREEN RAL 8011 CHOCOLATE MAT RAL 7016 DARK GREY

WHITE GLOSS / MATT

RAL 9006 SILVER

BRUSHED SILVER BRUSHED GOLD

BRUSHED BRONZE

PRESTIGE Purple PRESTIGE Sky Blue

PRESTIGE Turquoise PRESTIGE Lime Green PRESTIGE Magenta


PRESTIGE Pink

NOW AVAILABLE!

Bespoke Colour Service

Industrial spraying and Powder Coating to RAL Colours, ideal for corporate brand matching of sign systems





Heard about our new On-line Sign system configurator?



Contact us today for your Trade-Only login details and get building today!

Terms & Conditions of Sale

All sales are bound by our terms and conditions of sale 2022 which will be included with any quotation, or alternatively please ask the customer service team for a copy

What do our customers say?

'Cherwell have been a long time supplier and we have always received a high level of customer service and support. The Cherwell team are always on hand to offer us advice, and react fast when required - something very important to us in our line of business.'

EXHIBITION AND PROMOTIONAL EQUIPMENT SUPPLIER IN OXFORDSHIRE

'Service from Cherwell is always excellent. We work to really tight deadlines and Cherwell always do their best to make sure we get our products here on time'

LARGE FORMAT SIGN & GRAPHICS COMPANY IN OXFORDSHIRE











www.cherwellsigns.co.uk

Service you can rely on. Expertise you can trust.